Vent-Free Fireplace Boulevard VFLL60SP

Spec Sheet





ACTUAL DIMENSIONS

64 3/4" W x 22 1/4" H x 11 13/16" D

INCLUDES

- LED Lighting under burner
- Thermostat Variable Remote Control
- Extension Kit to mount lighting wall controls up to 6 ft. away
- Non-combustible board

REQUIRES

• Decorative Crushed Glass

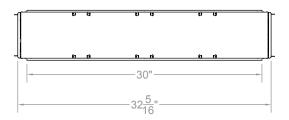
TECHNICAL INFORMATION

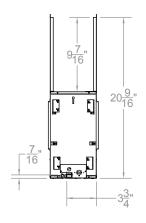
- Maximum heat output: 38,500 BTU (LP) 40,000 BTU (Nat)
- Weight: 262 lbs.
- Type of Gas: LP or Natural
- Iron Pipe Size: 1/2-inch
- Ignition Systems: Intermittent Pilot

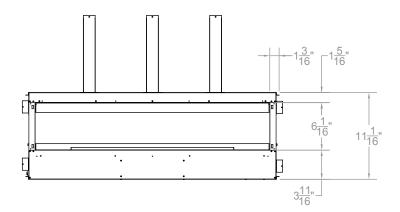
FIELD INSTALLED **ACCESSORIES**

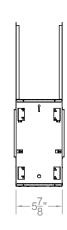
- Blue Bay Log and Rock Set
- Black Reflective Liner
- Decorative Media
- Decorative Fronts: Beveled Matte Black, Beveled Brushed Nickel
- Exterior Frame with Glass and Screen, Stainless Steel

VFLL60SP *see manual for Outdoor Kit

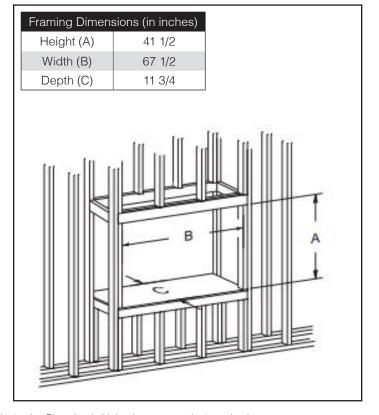








	Cleara	nce (i	n inche	es)		
	А	В	С	D	Е	F
VFLL60SP	6	8	10	12	14	16
	COMMU	2772 C C C C C C C C C C C C C C C C C C	71000	T PROPERTY OF PROP	ETRILE KYRE DECER	B-BLF



Empire is committed to continuous product improvement; specifications are subject to change without notice. Dimensions in this brochure are approximate; read and follow the framing dimensions in the owners manual supplied with your Empire product. Flame size, shape, and color will vary from photos. Our mantels feature natural veneers and hand-rubbed finishes - wood grain and color will vary. Adjust light levels and use "natural light" incandescent bulbs to enhance the dramatic look for your wooden mantel.

Member of the following industry associations:









This appliance is design-certified to the ANSI standard by:







SINCE 1932 Empire Comfort Systems Inc. 918 Freeburg Ave. Belleville, IL 62220-2623 info@empirecomfort.com